Paris Region Key Figures 2019






















Welcome to Paris Region, home of business opportunities

Paris Region Key Figures 2019 lays out a panorama of the region's economic dynamism and social life, positioning it among the leading regions in Europe and worldwide.

With its fundamental key indicators, the brochure "Paris Region Key Figures 2019" is a tool for decision and action for companies and economic stakeholders. It is useful to economic and political leaders of the region and to all those who want to have a global vision of this dynamic regional economy.

Paris Region Key Figures 2019 is a collaborative publication produced by Paris Region Entreprises, the Paris Île-de-France Regional Chamber of Commerce and Industry, and the Paris Region Urban Planning and Development Agency (IAU île-de-France).





Jardin suspendu © Nouvelle AOM / Ida+

| Welcome to Paris Region | 5 |
|-----------------------------|----|
| Overview | 6 |
| Population | 8 |
| Economy and Business | 10 |
| Employment | 16 |
| Education | 18 |
| R&D and Innovation | 21 |
| Real Estate | 24 |
| Transport and Mobility | 26 |
| Logistics | 28 |
| Meetings and Exhibitions | 30 |
| Tourism and Quality of life | 32 |

Paris Region, a dynamic and forward-looking region

Standing at the crossroads of European and worldwide trade, Paris Region is Europe's #1 economic and innovative region.

Paris Region is part of:

- The European Union
- The Schengen area
- The Eurozone

Its main assets

A dynamic and forward-looking region

Paris Region is a truly global region which accounts for 23.2% of France's workforce, 30.5% of national GDP and 40.4% of the country's researchers.

55% of residents are under the age of 40. This young and steadily growing population is not only attracted by the region's economic opportunities but also by the quality of life offered.

Economic and demographic indicators point to a bright future for the region's development.

A business and innovation powerhouse

The highest GDP in the European Union (EU28) in billions of euros.

A vibrant exchange between Europe's highest concentration of Fortune 500 corporations, corporate headquarters, SMEs, trailblazing startups, worldclass competitiveness clusters.

#2 worldwide destination for international meetings

The leader in Europe for R&D talent and spending

Internationally recognized technical and scientific skills (top business, engineering and specialized higher education institutions, engineers, researchers...).

Highly-diversified sectors of excellence

Paris Region is renowned for its highly diversified economic landscape and sectors of excellence, including biotechnology, nanotechnology, telecommunications, 3D animation, the aerospace and automotive industries...

The Paris Region's diversified economy is buzzing with topranked high-tech clusters and research centers. This unique landscape generates exciting opportunities for cross-sector collaborations.

A massive consumer marketplace

Access to 510 million European consumers

12.1 million inhabitants,50 million tourists,8.4 million visitors in the Region's main conference and exhibition centers.

A smart, talented workforce

Large, well-educated, international workforce:
6.3 million jobs, 36% of all French executives

Europe's largest concentration of higher education students: **706,842** students (**26.4%** of students in France),

World-class engineers, researchers, Fields Medals, Abel and Nobel prizes,...

Europe's largest scope of real estate solutions

Attractive, diversified and very competitive real estate, with new office districts and business parks, as well as the opening of coworking spaces, "startup factories"...

World-class infrastructure

3 international airports, high-speed rail and an ever-expanding urban subway system thanks to the Grand Paris Express project, the largest urban renewal project in Europe (200 km of new tracks, 68 new transit stations); an excellent broadband communication network.

An unforgettable life experience

There's a reason why the Paris Region is the #1 destination on the planet: with 50 million visitors each year, the area is synonymous with "art de vivre", culture, gastronomy and history.

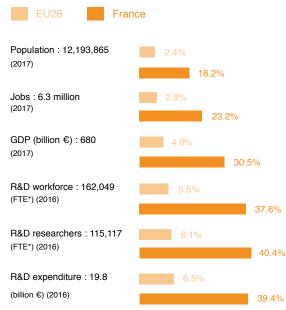
The Region is also committed to improving the environment, preserving biodiversity and reducing carbon emissions.

One of the world's leading economic and innovative regions

Paris Region in the European Union as of 01.03.2019



Paris Region vs. France & Europe



* Full Time Equivalent - Sources: Insee, Eurostat, Ministry of Education, Higher Education and Research

An international region

1.6 million foreigners **13.7%** of the population (2015)

111,678 foreign students in higher education, including 75,137 in Paris Region's public universities (2016-17)

8,970 foreign PhD students

5,265 foreigners researchers in Paris Region (2017)

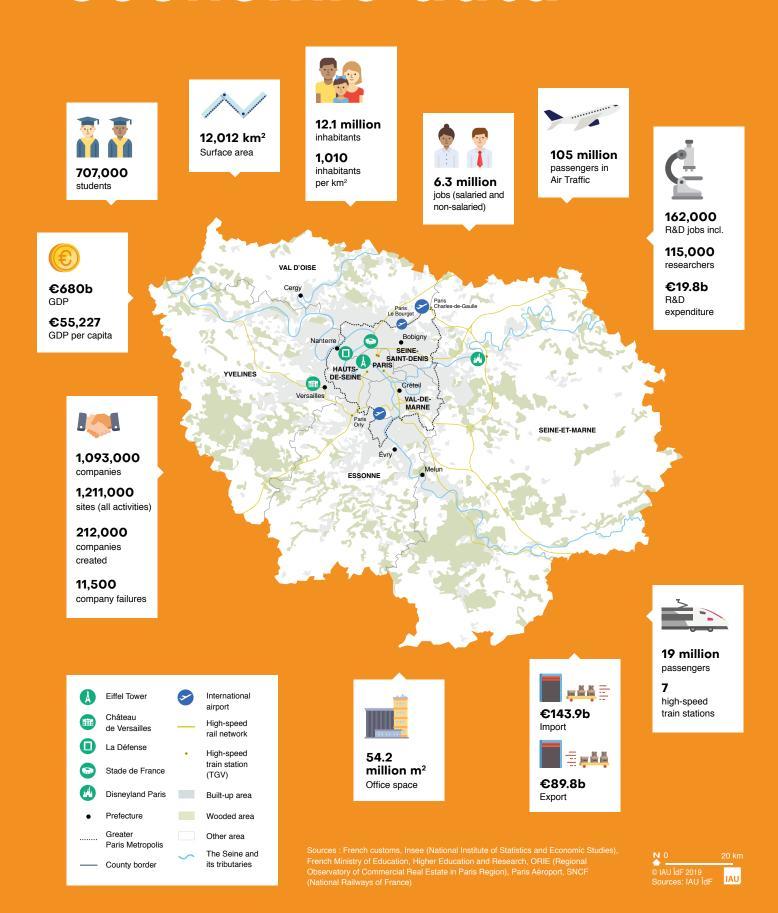
20.5 million foreigners visitors (2017)

15,100 foreign sites and... 620,000 jobs, 1 out of 6 jobs in Paris Region is in a foreign company (16.7%)

414 foreign compagnies created 6,626 jobs

^{*} leaving the EU28 from March 2019

Paris Region economic data



A young, cosmopolitan and talented population



Europe's most populous region

12.1M

Inhabitants

2.4% of the European Union's population

Europe's most populous region ahead of Lombardy, Greater London, Andalucia, Catalonia and Auvergne-Rhône-Alpes 18.2%

of France's population

More than **100,000** inhabitants in 5 towns in Paris Region:
Paris, Boulogne-Billancourt, Saint-Denis, Argenteuil and Montreuil

(INSEE, Eurostat 1/19, data 2016)

| Paris Region, Europe's most populous region (2017) | | | |
|--|------------|--|--|
| Paris Region (FR) | 12,193,865 | | |
| Lombardy (IT) | 10,019,166 | | |
| Greater London (UK) | 8,868,066 | | |
| Andalucia (ES) | 8,408,976 | | |
| Auvergne / Rhône-Alpes (FR) | 7,986,827 | | |
| Catalonia (ES) | 7,441,284 | | |
| Comunidad de Madrid (ES) | 6,476,838 | | |
| Lazio (Roma) (IT) | 5,898,124 | | |
| Campania (Napoli) (IT) | 5,839,084 | | |
| Mazowieckie* (PL) | 5,341,484 | | |

Source: Eurostat 2018 (data 2017), *NUTS 2013

A young, dynamic population

175,799 births **75,561** deaths

Women's life expectancy 85.8 years (France: 85.3)

Men's life expectancy 80.9 years (France: 79.3)

(INSEE 1/19, data 2016 and 2017, Eurostat 1/19, data 2016, panel of regions) **14.6‰** birth rate (France: 11.7‰)

Paris fertility rate:

1.98 children per woman

Berlin: 1.55 Brussels: 1.82 Catalonia: 1.41 London: 1.71 Lombardy: 1.42 Upper Bavaria: 1.55

| 55% of Paris Region's population is under 40 | | | | | |
|--|--------------|--------------------------|------------|--------------------|--|
| Age | Paris Region | | Frai | nce | |
| | Total | %Total / Paris Region | Total | %Total / France | |
| 0-19 | 3,109,770 | 25.74% | 16,182,763 | 24.45% | |
| 20-39 | 3,439,611 | 28.47% | 15,957,082 | 24.11% | |
| 40-59 | 3,193,180 | 26.43% | 17,654,548 | 26.67% | |
| 60-74 | 1,522,713 | 12.60% | 10,283,702 | 15.54% | |
| Over 75 | 816,871 | 6.76% | 6,112,185 | 9.23% | |
| Total | 12,082,145 | 100% | 66,190,280 | 100% | |

Source: Insee, 6/18, data 2015

A cosmopolitan population

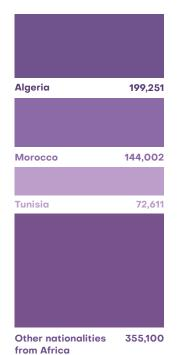
Paris Region is a place where people from all over the world live, study, work or visit.

46.6% come from Africa (770,964) 31.6% come from Europe (522,646) 16.8% come from Asia (278,622) 4.9% come from the Americas (80,668) 0.1% come from Oceania (1,960) foreign people (1,654,861)

13.7%

of the Region's population is foreign

Africa 770,964



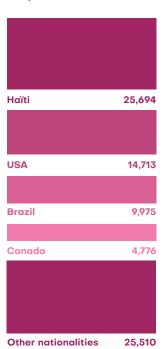
Europe 522,646

| Portugal | 230,670 |
|---------------------------------|---------|
| Italy | 48,119 |
| Romania | 44,239 |
| Spain | 37,339 |
| Poland | 27,363 |
| United-Kingdom | 19,162 |
| Germany | 17,392 |
| Other nationalities from Europe | 52,739 |
| Other nationalities from EU | 45,623 |

Asia 278,622

| China | 67,420 |
|-------------------------------|--------|
| | |
| Turkey | 58,821 |
| | |
| Sri-Lanka | 36,634 |
| Pakistan | 15,345 |
| India | 14,564 |
| Japan | 11,341 |
| | |
| Other nationalities from Asia | 74,497 |

The Americas 80,668



from the Americas

Source: INSEE, 6/18, data 2015

Europe's leading economic region



A dynamic and forward-looking region

The highest GDP in Europe, equivalent to that of the Netherlands, and higher than that of Sweden, Poland, Belgium or Norway.

Access to over 510 million European consumers

Europe's highest concentration of Fortune 500 corporations

The Paris Region's economic dynamism benefits from its position at the heart of the world's economy.

The Paris Region is home to a truly diversified economy with industry leaders, innovative start-ups and all key stakeholders in between.

GDP

€680.7 billion

30.5%

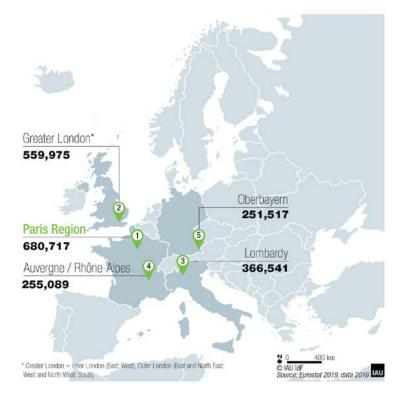
of France's GDP

GDP per job **€107,760**

GDP per capita €55,227

(INSEE, Eurostat, 2018, data 2015)

Top 5 European Region for GDP (million euros in 2016)



4.6% of EU28 GDP

A major business hub in Europe

1,092,889 companies

(INSEE, 2016, Commercial activities, excluding agriculture)

1,211,273 sites (INSEE, 31.12.16)

> 8,000 startups

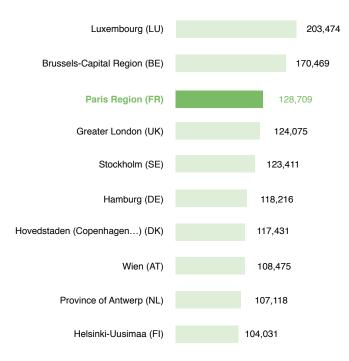
The primary strength of Paris Region's economy is the concentration of jobs, corporate headquarters, SMEs/SMIs and business start-ups.

212,049 companies created (INSEE, 2018)

All of France's very large businesses (> 1,500 employees each) have a site in the region.

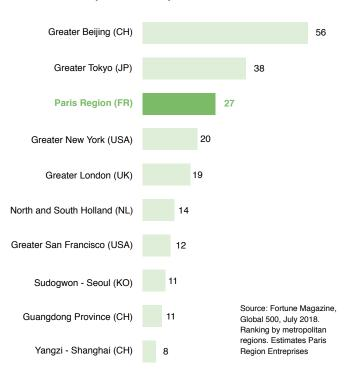
Paris Region is also the top French region in terms of hosting foreign companies and it accounts for a third of all new business creations in France.

Europe's 3rd leading region for labor productivity



Apparent Labor Productivity - Source: Eurostat GDP in million euros 2016 (NUTS 2) divided by total number employed 15 years old and over (2016), estimates. Greater London= Inner + Outer London

Paris Region, Europe's highest concentration of Fortune 500 Global corporate headquarters



Top 10 Corporate Headquarters in Paris Region - Fortune Global 500

| Revenues in million euros | Total workforce |
|---------------------------|---|
| 124,542 | 98,277 |
| 106,081 | 95,728 |
| 98,377 | 196,128 |
| 76,291 | 378,923 |
| 47,261 | 73,707 |
| 65,604 | 154,808 |
| 61,268 | 150,000 |
| 53,211 | 106,500 |
| 61,438 | 175,341 |
| 56,821 | 46,804 |
| | million euros 124,542 106,081 98,377 76,291 47,261 65,604 61,268 53,211 61,438 |

Source: Fortune Magazine, Global 500, July 2018

An attractive region for foreign companies

Europe's #2 Region for major foreign companies

15,100

sites depending on a foreign company

620,000

jobs, 1 out of 6 jobs in Paris Region (16.7%)

90 countries

Main countries

USA (165,000 jobs),

Germany and UK (80,000 jobs each)

Sources: Insee, Esane, Clap and Lifi 2013, (11/17)

Main sectors

Wholesale (132,000 jobs)

Industry (82,000 jobs)

Scientific and technical activities (75,000 jobs)

Information and communication activities (71,000 jobs)

2017 FDI arrivals

414 foreign companies from **43** countries Creating **6,626** jobs, including:

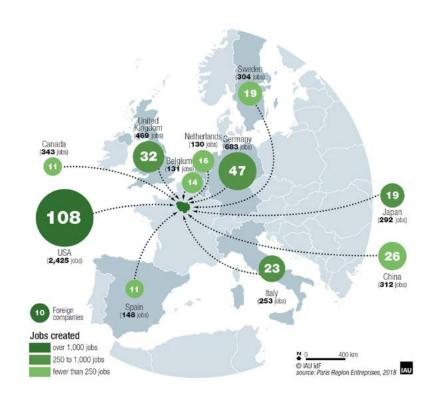
199 from European groups (48%) (2,502 jobs)

127 from American groups (30.7%) (2,847 jobs)

(Paris Region Entreprises)

71 from Asian and Oceanian groups (17.2%) (1,088 jobs)

17 from other countries (Africa, Middle East) (4.1%) (189 jobs) Foreign direct investments in Paris Region: Main countries by business origin and jobs created in 2017



Top Major Paris Region compagnies dependent on foreign groups (based on salaried workforce)

| Country | Company | Salaried workforce |
|----------------|--------------------------------------|--------------------|
| Netherlands | Ranstad | 93,760 |
| USA | Euro Disney Associes | 14,649 |
| Sweden | Securitas France SARL | 13,806 |
| United Kingdom | Compass Group France | 13,505 |
| Netherlands | Meubles Ikea France | 9,758 |
| Germany | Metro France | 8,892 |
| Netherlands | Conforama France | 8,663 |
| United Kingdom | Brico Depot | 7,663 |
| Luxembourg | Arcelormittal Atlantique et Lorraine | 7,317 |
| Sweden | H&M Hennes & Mauritz | 6,886 |
| USA | Cie IBM France | 6,581 |
| USA | Otis | 6,049 |

Source: Diane 1/19

Paris Region at the heart of world trade (2017)

Paris Region's main trading partners are:

Europe (exports: 57.9%, imports: 59.1%)

Asia (exports: 14.8%, imports: 24.8%)

The Americas (exports: 15.6%,

imports: 11.0%)

The top 3 most exported products are indicative of the specialization of Paris Region industries (aerospace and defense, automotive, pharmaceutical industry).

Imports: €143.9 billion 26.5% of France's imports

Main regional imports

Automotive manufacturing products: €18.9b, 13.2%

Telephones and communication equipment:

€9.1b, 6.3%

Pharmaceutical products: €8.8b, 6.1%

Exports: €89.8 billion 19.4% of France's exports

Main regional exports

Space and aeronautics manufacturing:

products: €10.6b, 11.9%

Automotive manufacturing products:

€10.3b, 11.5%

Pharmaceutical products: €6.6b, 7.4%

(French Customs, 2017)





Paris Region's leading business partners (2017) Top 10 suppliers Top 10 customers **Imports Exports** Country Value (€ billion) % Value (€ billion) % Country China 20.0 13.9% **United States** 10.4 11.6% Germany 16.6 11.6% Germany 10.2 11.4% **United States** 13.0 9.0% Spain 6.1 6.8% 12.3 8.6% United Kingdom Belgium 5.9 6.6% Italy 9.6 6.7% 5.6 6.3% Spain 9.1 6.3% Belgium 5.4 6.0% United Kingdom 6.4 4.5% Switzerland 4.7 5.3% Netherlands 64 4.5% China 32 3.6% Switzerland 5.4 3.8% Hong-Kong 22 2.5% 2.4% Japan 3.7 2.6% Netherlands 2.1 Global total Paris Region* 143.9 Global total Paris Region* 89.8

Source: French Customs, 2017, * including other countries

A highly diversified economic landscape

Key sectors in Paris Region



Aerospace & Defense

Airbus Group, Dassault Aviation, Safran, Thales Group, Arianespace, European Space Agency, Zodiac...



Commerce / Retail

Amazon, Carrefour, Cora, FNAC, Galeries Lafayette, Groupe Casino, H&M, Ikea, Marionnaud, Metro, Printemps, Uniqlo, Zara...



Food Industry

Danone, Finatis, Kraft Foods, Lactalis, Nestlé, Pernod Ricard...



Tourism, Hotels, Catering

Accor, Club Med, Elior Groupe, Louvre Hotels, Lucien Barrière Group, Marriott, Pierre et Vacances & Center Parcs Group, Sodexo ...



Automotive, Logistics and Transportation

Renault, PSA Peugeot Citroën, Bosch, Continental, Faurecia, Valeo, Air France-KLM Group, DHL, FedEx, Geodis, Paris Aéroport, RATP, SNCF, Systra, Transilien, Transdev...



Creative industries / Film. TV

Europacorp, Gaumont, MK2, Netflix, Paramount, Pathé, Universal, Warner Bros, UGC... Buf compagnie, Gameloft, Mac Guff, Mikros Image, Mimesis Republic, Neko-Entertainment, Ubisoft...



Healthcare & Life Sciences

AstraZeneca, Bristol-Myers Squibb, GlaxoSmithKline, Guerbet, Lilly, Pfizer, Roche, Sanofi-Aventis, Novartis...



Business Services

Accenture, Cap Gemini, Ernst and Young, Gide Loyrette Nouel, KPMG...



Fashion, Design, Luxury Goods

Cartier, Chanel, Hermes, Christian Louboutin, Kering (Gucci, Yves Saint-Laurent), LVMH (Louis Vuitton, Christian Dior, Guerlain...), L'Oréal...



IT

Apple, Atos, Dassault Systèmes, Facebook, Free, Fujitsu, Google, Horiba, Huawei, IBM, Microsoft, Motorola, Nokia France, Oracle, Orange, Philips, Safran Electronics and Defense, SAP, SFR Group, Siemens, Sony, Thales, Vivendi, ZTE... Paris Region is home to a truly diversified economy with industry leaders, innovative start-ups and all key stakeholders in between.

It is renowned for its highly diversified economic landscape and sectors of excellence, including artificial intelligence, biotechnology, nanotechnology, telecommunications, 3D animation, as well as the aerospace and automotive industries...



Cleantech, Energy / Smart City

Air Liquide, Areva, EDF, ENGIE, Schneider Electric, Suez, Total, Veolia... Bouygues, Eiffage, Vinci...



Financial Services / Insurance

BNP Paribas, BPCE Group, CM-CIC Group, Crédit Agricole, La Banque Postale, Société Générale, Axa, Allianz, CNP Assurance, Generali...



M.I.C.E.*

Comexposium, Reed Midem, Viparis... Disneyland® Paris...

*Meetings, Incentives, Conventions,

Source: Paris Region Entreprises, 2019

Paris Region on the podium of global cities

fDi European Regions of the Future 2018/19

Paris Region #1

European region of the future

#2 Dublin Region #3 North Rhine-Westphalia

(fDi Intelligence 2/18)

Global Cities Index 2018 on economic performances

#1 New York #2 London #3 Paris

(A.T. Kearney)

Global Cities
Outlook 2018 on the
potential of a city to
attract and retain global
capital, people, and
ideas in coming years

#1 San Francisco #2 New York #3 London #4 Paris

(A.T. Kearnev)

Cities of Influence, Where to find the best talent

#1 London #2 Paris #3 Madrid

(Colliers International, 2018)

Global Cities Investment monitor 2018

International investors' perceptions of future attractiveness.

#1 New York #2 London #3 Paris

Paris, 4th most attractive location to set up a business

(KPMG – Paris Ile-de-France Capitale Economique)

Cost of living Survey 2018

Paris less expensive in Europe than Zurich, Bern, Geneva, Copenhagen, Moscow, London, Dublin, Milan

(Mercer 2018)

Very competitive living costs

Paris more affordable than London

Housing in Paris is 12% more affordable than in London (in €)

| | Paris | London |
|---|-------|--------|
| Monthly rent for 85 m² (900 Sqft) furnished accommodation in expensive area | 2,504 | 2,866 |
| Monthly rent for a 45 m ² (480 Sqft) furnished studio in normal area | 1,185 | 1,459 |
| Utilities 1 month (heating, electricity, gas) for 1 person in 45 m² (480 Sqft) studio | 114 | 140 |
| Internet 8 Mbps (1 month) | 21 | 24 |

Transportation in Paris is 39% more affordable than in London (in €)

| | Paris | London |
|--|-------|--------|
| Monthly ticket public transport | 75 | 161 |
| Taxi trip on a business day, basic tariff, 8 km. (5 miles) | 16 | 15 |

Personal care in Paris is 20% more affordable than in London (in €)

| | Paris | London |
|---|-------|--------|
| General practitioner's appointment / Short visit to private Doctor (15 minutes) | 25 | 86 |

Entertainment in Paris is 13% more affordable than in London (in €)

| | Paris | London |
|--|-------|--------|
| 2 tickets to the movies | 22 | 30 |
| 1 month of gym membership in business district | 71 | 74 |

Source: www.expatistan.com

Very competitive set up costs among global cities

Overall results – Average of services and manufacturing sectors*

| | Paris | Tokyo | London | New York |
|------------------------|--------|--------|--------|----------|
| Initial Investment | 13,679 | 20,910 | 15,689 | 15,271 |
| Rank, total investment | 1 | 4 | 3 | 2 |
| Total labor | 7,595 | 7,267 | 8,029 | 11,002 |
| Rank, total labor | 2 | 1 | 3 | 4 |
| Total transportation | 810 | 465 | 1,010 | 854 |
| Rank, transportation | 2 | 1 | 4 | 3 |
| Total utilities | 280 | 376 | 367 | 321 |
| Rank, electricity | 1 | 4 | 3 | 2 |
| Total operating costs | 9,326 | 8,941 | 10,520 | 12,616 |
| Rank, operating costs | 2 | 1 | 3 | 4 |
| Total costs | 21,849 | 22,302 | 22,741 | 24,956 |
| Overall rank | 1 | 2 | 3 | 4 |

^{*10-}Year Average Annual Total Location Sensitive Costs (in thousand US\$)

Source: Competitive Alternatives, KPMG 2016, Panel of regions and criteria

15

Europe's largest talent pool



A smart and talented workforce

6.3M

jobs

(Insee, 2017)

36% of all French executives (Insee, 2017)

Executives' average annual net salary: €56,450

Average annual net salary: €34,340

(Insee 1/19, data 2015)

8.0% Unemployment rate (Insee, T3 2018)

87.9% jobs in services

7.1% in industry

4.8% in construction

0.2% in agriculture (Insee, 1/19, data 2015)

23.2%

of all jobs in France

(Insee, 2017)

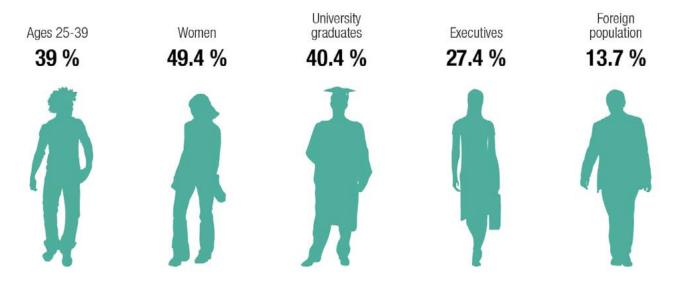
The Paris Region's active population by professional category

| Total Active population 15-64 years old | 6,098,229 | 100% |
|---|-----------|-------|
| Others | 97,656 | 1.6% |
| Farm, fishing and forest operators | 5,386 | 0.1% |
| Skilled tradesmen and business directors | 290,463 | 4.8% |
| Laborers and automobile drivers | 852,600 | 14.0% |
| Skilled and mid-level employees | 1,558,271 | 25.6% |
| Service workers, sales & administrative support | 1,623,811 | 26.6% |
| Managerial and highly-skilled occupations | 1,670,042 | 27.3% |

Source: Insee 12/18, data 2015 - Total population 15-64 years



Characteristics of the working population in Paris Region



© IAU îdF 2019 source: Insee, data 2015

| Sector breakdown of business sites and jobs in Paris Region in 2016 | | | | |
|---|-----------|-----------|--|--|
| Business sector | Sites | Jobs | | |
| Scientific and technical activities; administrative and support services | 297,277 | 921,497 | | |
| Trade of automotive vehicles and motorcycles | 214,742 | 703,961 | | |
| Public administration, education, human health and social work | 127,135 | 218,135 | | |
| Construction | 124,795 | 275,261 | | |
| Information and communication | 84,992 | 391,249 | | |
| Other service activities | 75,288 | 113,786 | | |
| Accommodation and food | 64,002 | 270,923 | | |
| Transportation and storage | 58,583 | 357,453 | | |
| Real estate activities | 54,183 | 74,864 | | |
| Financial and insurance activities | 52,575 | 343,810 | | |
| Manufacture of other industrial products | 31,302 | 156,183 | | |
| Manufacturing of food products, beverages and tobacco products | 8,274 | 50,560 | | |
| Production and distribution of water; sewerage, waste management and remediation activities | 7,095 | 76,661 | | |
| Manufacturing of electrical, electronic and computer products, machinery and equipment | 2,908 | 67,587 | | |
| Manufacturing of transport equipment | 547 | 72,403 | | |
| Coking and refining | 33 | 1,716 | | |
| Total Active population 15-64 years old | 1,203,731 | 4,096,049 | | |

[©] Insee, répertoire des entreprises et des établissements - Commercial activities excluding agriculture

The highest concentration of students and PhD candidates

The French education system

The education system is operated by the French Public Education Authority. Schooling

6 to 16 years old. Public pre-school is available for children from 2 years old on.

is free, and compulsory from

Primary and secondary education

1,327,518 pupils and 1,066,496 students in primary and secondary education (public and private)

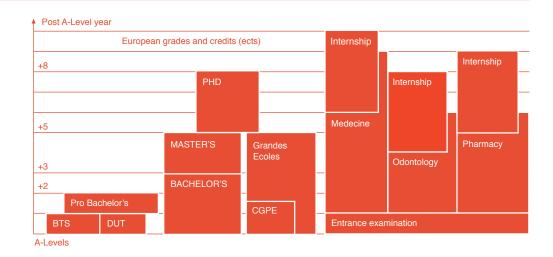
Nurserv from 3 months old Pre-school 2-3 to 5 years old **Primary-school** 6 to 10 years old Secondary-school 11 to 14 years old

High-school 15 to 18 years old Diploma Baccalauréat

Higher education

Source: MESR (French Ministry

of Higher Education and Research) BTS: Technical programs DUT: University Diploma of Technology Grandes Ecoles: Engineering & Business schools CPGE: class which prepares students to enter the Grandes Ecoles



Highly educated students in Paris Region

384,593 students in Paris Region's public universities

26,200 PhD Students 38% of French PhD Students

16 Public universities

70 "Grandes Ecoles" (elite schools) and engineering schools

40.4% of the adult population holds at least a bachelor's degree

706,842 students

26.4%

of France's student population

Main branches of higher education in 2017-18

Bachelor's, Master's degree and PhD: 296,583

Business schools, management and accounting: 42,762

Engineering schools: 42,347

Preparatory classes for the Grandes Ecoles: 30,833

Advanced technician programs: 44,038

University Diploma of Technology: 17,093

Paramedical and human services schools: 28.841

Others (art, architecture, private universities, etc.): 94,342

Other university diplomas, including health: 110,003

(Ministry of Education, Higher Education and Research, RERS 2018, data 2017-18)

A Region attracting foreign talent

Paris: 2nd best European student city (QS Best Student Cities, 2018)

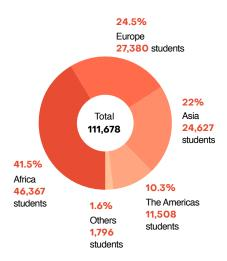


35% all foreign students in French higher education.

Of these, **75**,137 in Paris Region's universities, which is **20%** of the region's public university students.

8,968 foreign PhD students, i.e. **36%** of PhD students in Paris Region

Foreign students in Paris Region higher education



Source: Ministry of Education, Higher Education and Research, 2016-17

Numerous options for international education

156 International Sections (bilingual programs) in 17 different languages, leading to the "International Option" of France's high school graduation exam (OIB), affiliated with the French public education authority.

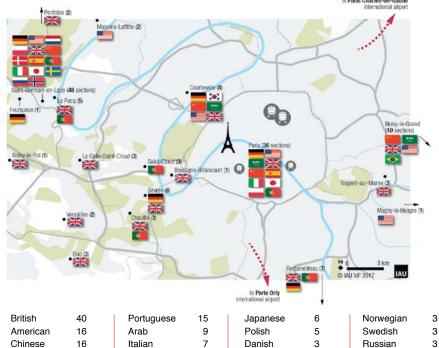
Fees are modest (€0-5,000/year).

From pre-school (3-6 years old) to high school (15-18 years old), Paris Region has an extensive selection of bilingual programs and international schools open to foreign and French pupils.

More than **40** international and private schools.

A European school scheduled to open in September 2019 in Paris-La Défense.

156 bilingual programs in 17 different languages



German 16 Spanish 7 Dutch 3 Brazilian 2
Source: Educsol 2018 Korean 2

Breakdown of the students in Paris Region's public universities in 2016–2017, by field of study

| Fields of study | Total Students | % |
|---|----------------|-------|
| Law, Political Science | 56,785 | 14.90 |
| Economics, Administration | 46,024 | 12.08 |
| Letters, Art, Languages, Humanities and Social Sciences | 128,573 | 33.74 |
| Sciences* | 73,416 | 19.26 |
| Sports | 7,359 | 1.93 |
| Subtotal General Fields | 312,157 | 81.91 |
| Health sector | 51,825 | 13.60 |
| University Institute of Technology Fields | 17,098 | 4.48 |
| Grand Total | 381,080 | 100 |

*(Basic and Applied sciences / Natural and Life sciences / Interdisciplinary sciences) Source: Ministry of Education, Higher Education and Research, data 2016-17

World-class research universities, business, engineering and specialized schools

The excellence in higher education and research in France is widely acknowledged around the world.

Numerous Paris Region universities and higher education institutions place highly in the most reputable international rankings, such as the Financial Times ranking, the Times Higher Education, the Shanghai ranking (ARWU)...

Specialized schools

GOBELINS, the school of the image, ranked $2^{\rm nd}$ best school of animation in the world

(2018 International Animation School Rankings)

Institut Français de la Mode, best management training in the world and second best Master of Fashion in the world, behind Central Saint Martins of London

(Business of Fashion, 2017)

GOBELINS animation school @ Aurélia Blanc

MBAs and Business Schools

(Financial Times Rankings (2018)

Global MBA program

INSEAD (#2) HEC Paris (#21)

3 of the Top 5 Masters in Management

HEC Paris (#2)
Essec Business School (#4)
ESCP Europe (#5)

5 of the Top 15 Executive MBA programs

HEC/LSE/NYU:Stern (#2) Tsinghua University/ INSEAD (#3) HEC Paris (#6) ESCP Europe (#10) INSEAD (#13)

3 of the Top 10 European Business Schools

HEC Paris (#2) INSEAD (#3) Essec (#8)



Universities

3 Paris Region universities in the ARWU Top 100

Sorbonne University (#36), Paris-Sud University (#42), Ecole Normale Superieure (#64)

Academic Ranking of World Universities 2018

2 of the world's 10 best higher education institutions in Mathematics

Paris-Sud University (#2), Sorbonne University (#9)

ARWU Global Ranking of Academic Subjects 2018 – Mathematics


4 higher education institutions in the Top 200

Paris Sciences et Lettres – PSL Research University Paris (#41),

Sorbonne University (#73), École Polytechnique (#108), Paris Diderot University – Paris 7 (#194)

Times Higher Education World University Ranking 2019

Paris Region, an innovation powerhouse



#1 in Europe for R&D (2016)

The highest amount of R&D expenditure in Europe

Paris Region R&D expenditure
€19.749b

6.6% of EU and 39.8% of French R&D expenditure R&D is 2.98% of Paris Region's GDP



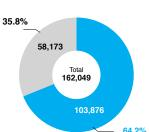
Source: Ministry of Education, Higher Education and Research, data 2016

The largest R&D talent pool in Europe

Paris Region R&D workforce: 162,049 including 115,117 researchers

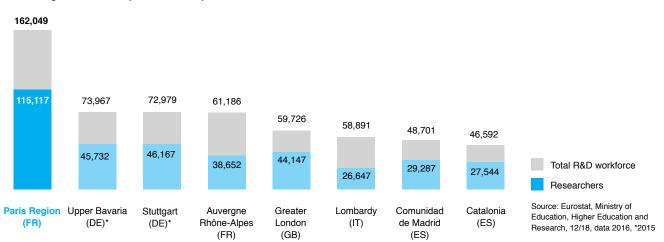
These professors, researchers, engineers, technicians and support staff work in universities, Grandes Ecoles, public institutes and companies. 5.6% of EU and 37.5% of French R&D employees. 40.5% of the researchers in France





Source: Ministry of Education, Higher Education and Research, data 2016

Paris Region, the best place in Europe to source R&D talent



Internationally recognized technological and scientific skills in Paris Region

32 Nobel Prizes

Ecole Normale Superieure, top Nobel producing undergraduate institution in the world in 2016

11 Fields Medals **4 Abel Prizes**

the two most prestigious awards in mathematics

The highest number of people employed in the fields of science and technology and scientifics and engineers in Europe

(Eurostat data 2017)

25,160 students enrolled in doctoral programs, i.e. 37% in France

(Eurostat, data 2016)

5,265

foreign researchers in Paris Region (FNAK, data 2017)

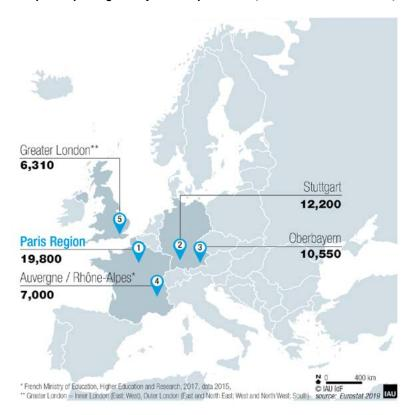
Paris, European leader and #9 in the world of the Global Innovation Index 2018 of clusters (OMPI 2018)

42.1%

of foreign researchers in France (FNAK, data 2017)

The #1 European region for research & development expenditure

Europe's top 5 regions by R&D expenditure (millions of euros in 2015)



7,682 patents filed, i.e almost half of the patents filed in France (INPI, data 2016)

Paris Region is the European leader, and accounts for 5.1% of all European patent applications in EU-28.

#3 region in the world in volume of papers in international journals (51,000) behind Beijing and Tokyo

(Elsevier/scopus, data 2014)

scientific publications registered in Paris Region, mainly in the fields of medical research, physics and astronomy, engineering sciences, biochemistry, genetics, and molecular biology, according to the Scopus database, between 2004 and 2014.

Nearly **500,000**

(IAU île-de-France -Source OST)

Paris Region boosts your innovation

Paris Region's diversified economy is buzzing with top-ranked high-tech clusters and research centers. This unique landscape generates exciting opportunities for cross-sector collaboration. For example, combining IT and healthcare, or automotive and eco-technology.

8 regional competitiveness clusters make up this dynamic ecosystem.

Over 2,500 projects

3,100 members including: 2,000 companies 255 labs and teaching institutions, ...

€8.6b of total funding



Aeronautics, space and defence

345 members, incl.132 major groups,132 SMEs,49 labs and teaching institutions

73 projects funded since the cluster was founded Total funding:
313 million €



Digital & ecological transition

1,070 members, incl.
73 major groups,
810 SME's,
75 labs and teaching institutions
10 investments funds
5 urban communities

800 projects funded since the cluster was founded Total funding: 1,650 million €



Perfumery and cosmetics

525 members, incl.65 major groups,460 SME's,130 labs and teaching institutions

350 projects funded since the cluster was founded Total funding: 370 million €



Rubber and polymer industry

138 members, incl.
11 major groups,
98 SME's,
4 start-ups,
25 labs and teaching
institutions

89 projects funded since the cluster was founded Total funding:
265 million €



Financial services

500 members, incl.160 major groups,300 SME's,20 labs and teaching institutions

28 projects funded since the cluster was founded Total funding: 80 million €



High-tech healthcare and new therapies

410 members, incl.25 major groups,346 SME's,34 labs and teaching institutions

335 projects funded since the cluster was founded Total funding: 1,800 million €



Transport and mobility

374 members, incl.
41 major groups,
233 SME's,
37 labs and teaching institutions,
14 local authorities & institutional bodies

251 projects funded since the cluster was founded Total funding: 1,112 million €



European innovation and technology cluster in digital and Deep Tech

900 members, incl.
150 major groups,
590 start-ups / SME's / mid-cap companies,
140 labs and teaching institutions,
20 investors

625 projects funded since the cluster was founded Total funding:

Over 3 billion €

Sources: ASTech, Cap Digital, Cosmetic Valley, Elastopole, Finance Innovation, Medicen, Mov'eo, Systematic (data 2018)

Europe's largest scope of real estate solutions



Office Space

(ORIE and BNP Paribas Real Estate, 2017)

Surface area

54.2 million m²

(ORIE, 2017)

Take up 1.8 million m² (BNP Paribas Real Estate T3 2018)

Immediate supply
4.02 million m²
(BNP Paribas Real Estate T3 2018)

Vacancy rate **5.5%**Supply under construction **1.23 million m**²

(BNP Paribas Real Estate T3 2018)

Housing

(Insee, data 2015)

5.6 million housing units71.9% flats (4 million)

• 26.5% houses (1.5 million)

Private housing rents in Paris Region

| | Paris | Inner suburbs | Outer suburbs | Paris Region |
|---------------------------|-------|------------------|------------------|-----------------|
| Rent in €/m² | 22.9 | 16.7 | 13.8 | 18 |
| Average monthly rent in € | 1,139 | 869 | 814 | 955 |

Source: OLAP, 2018, Average rent as at 1/1/18

Office stock in major world capitals in m²

| Paris Region | 54,194,406 | |
|----------------------|------------|--|
| New York (Manhattan) | 40,227,016 | |
| Dallas/Fort Worth | 28,614,136 | |
| Chicago | 26,477,366 | |
| Houston | 22,426,794 | |
| Central London | 20,943,129 | |
| Munich | 20,818,500 | |
| Berlin | 19,465,000 | |
| Los Angeles | 18,673,511 | |
| Frankfurt | 15 366 000 | |

Q3 2018 for Europe, Q2 2018 for the USA Sources: ORIE for Paris Region, BNP Paribas Real Estate for other countries

Paris Region is very competitive on real estate business costs

Top 10 office space market by occupancy costs (2017) USD per workstation

| Rank 2017 | Country | City | Occupancy costs per workstation in \$ in 2017 |
|--------------|----------------|----------------------------------|---|
| 1 | China | Hong Kong | 27,432 |
| 2 | United Kingdom | London | 22,665 |
| 3 | Japan | Tokyo | 18,111 |
| 4 | USA | Fairfield County, Connecticut | 17,414 |
| 5 | USA | San Francisco | 16,205 |
| 6 | USA | New York | 15,931 |
| 7 | USA | Silicon Valley | 15,004 |
| 8 | Switzerland | Geneva | 13,424 |
| 9 | Australia | Sydney | 11,997 |
| 10 | France | Paris | 11,756 |

Source: Office Space Across the World 2017, Cushman & Wakefield

Everything you need to set up

Around 1,500 business activity areas 34 business districts Paris La Défense, 4th largest business district in the world

Coworking areas, business centers, shared offices...
The number of places where you can work as if you were at the office without going there has increased impressively in Paris Region in recent years.

650 "third places," providing flexibility to business people, comprising:

171 coworking spaces,146 shared offices,87 fablabs,

216 business creation or development support sites

1,000 new third places by 2021

Paris Region, the world incubator capital

Over 130,000 m² of space for start-up incubators have been created in recent years, including 34,000 m² at Station F, the largest incubator in the world hosting 1,000 start-ups, with some 3,000 desks.

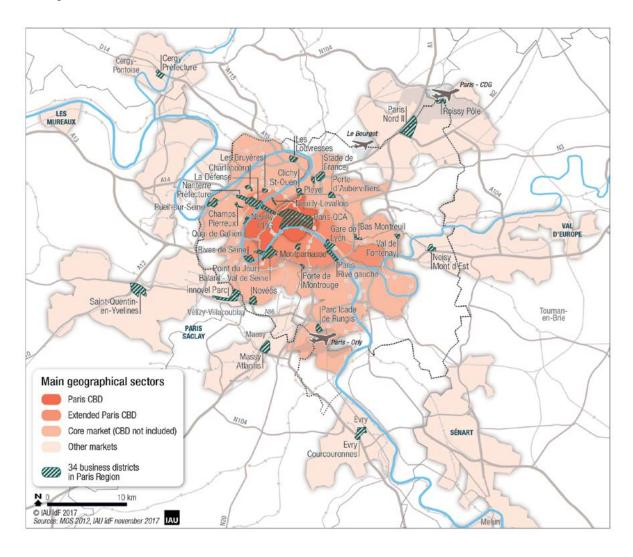
By 2020, an additional 65,000 m² will be made available.

Sources: IAU île-de-France, 2018, data 2016 - Apur, Blue Office, Crocis, mairie de Paris, Makery, MENESR, Multiburo, NCI, Neo nomade, Nextdoor, PRM, Région Île-de-France, Regus, Servcorp, Stop & Work, Techonmap, IAU © IAU, Ernst and Young/ULI

Reinventing Paris Region

To enhance its attractiveness and competitiveness in our globalized world, Paris Region is undertaking major infrastructure and urban planning projects, including the Grand Paris project, the largest urban project in Europe providing a new transport network, new residential projects, office districts, and R&D hubs open to international competitions to reinvent Paris Region.

The Paris Region Office Market



World-class transportation network and connections



Reach 511 million consumers in under 2 hours by plane

Paris Region's high quality infrastructure ensures the seamless flow of people, goods, capital and data.

Get where you're going with 3 international airports, high-speed rail and an ever-expanding urban subway system thanks to the Grand Paris Express project.

By plane

(Paris Aéroport, 2018, *2017)

3 international airports

709,997 flights

165 airlines

119 countries served from Paris Region

105.3 million

passengers

Paris-Charles de Gaulle (CDG)

2 in Europe for passenger traffic 72.2 million passengers 480,945 flights

Paris-Orly

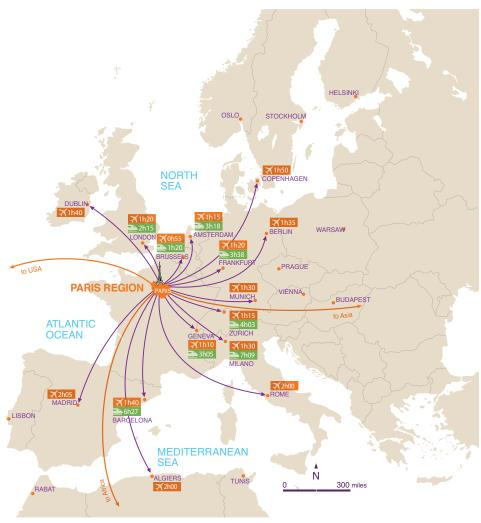
33.1 million passengers 229,052 flights

Paris-Le Bourget*

Europe's leading business airport 100,000 passengers 54,177 flights

10 airfields and 1 heliport

Paris Region, connected to Europe and the world



© Paris Region Entreprises

By train

(SNCF, Arafer, 2017 and Ile-de-France Mobilités)

10 main stations, including 7 TGV (high-speed train) stations

1 million passengers on 3,550 trains per day on the Paris Region railway network
5 railway stations have traffic that exceeds
100,000 travellers daily
Gare du Nord, #1 European station
19 million TGV passengers travelling from Paris to main European destinations
4,700 km of railway tracks, of which 636 km of LGV (High Speed Line)

An efficient transit and mobility system at the regional level

Public transport

41 million

trips per day

1,280 km of metro, train and tramway network
6,200 regional trains every day
At rush hour, more than 650 trains simultaneously.
385 stations at key points throughout the network
270 green buses (electric or gas) in circulation (2018), more than 5,000 by 2025
47 night bus lines serving 200 towns and cities

Shared transport for alternative mobility

A great offer with innovative and green alternative transport solutions.

Growth of new modes for getting around, such as carpooling, cycling...

Self-service and free-floating bikes, cars and mopeds

(IAU île-de-France, Velib Metropole)

Velib Metropole, the world's largest self-service bicycle system (in number of bikes) since 2007

- More than 10,000 bikes: 30% of electric power-assisted bicycles, 70% of traditional bicycles,
- 1,121 stations in 60 municipalities
- Around 35,000 trips per day

Free-floating bike, scooter and moped operators:

- E-Bikes: 4,000 Mobikes in Paris City and the close suburbs + 400 Donkey Republic
- E-Mopeds: more than 4,000, including Cityscoot (>2,000), Coup (Bosch) (1,700), Troopy (150)
- E-Scooters: several hundreds

Lime: more than 2 million trips and 315,000 users, Bird: 110,000 users, Bolt, Wind, Voi, Tier, Knot, WeTrott...

Freefloating cars:

- Moov'in (Renault-Adda): 270 cars
- Free2Move (PSA): 550 cars
- Car2go (Daimler): 400 cars

Carsharing (car clubs):

Communauto, Clem', the subsidiaries of car rental companies (Zipcar launched by Avis, Ubeeqo by Europcar).

Carsharing peer to peer:

Drivy, the start-up Koolicar, OuiCar, GoMore

| 4.7 billion trips by public transport in Paris Region | | | |
|---|-------|--------------------|--|
| Mode of traffic | Lines | Millions of trips* | |
| Underground / Subway | 16 | 1,519 | |
| Train - RER " (SNCF - RATP) | 13 | 1,441 | |
| Tramway | 10 | 287 | |
| Bus (including night buses) | 1,511 | 1,421 | |
| Total | 1,550 | 4,668 | |

Source: Île de France Mobilités d'après Optile, RATP, SNCF (2017, *2016) ** High-speed metro

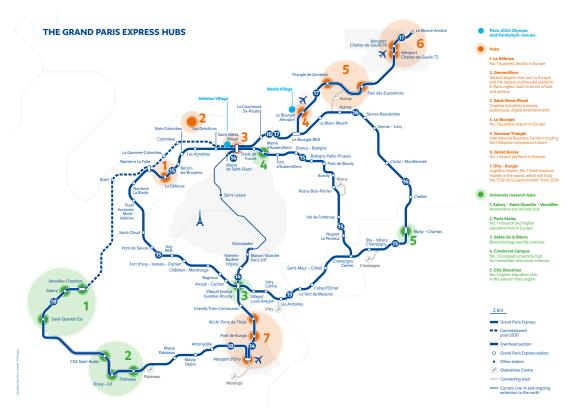
The Grand Paris project

The largest urban development project in Europe providing a new transport network. Heavy investments in modernizing and expanding the public transport network

200 km of additional automated metro lines 68 new stations 2 million passengers everyday €35b invested through 2030


The project is set to link Paris Region's three airports, as well as business districts and scientific clusters.

600,000 m² of construction projects associated with the Grand Paris Express project 200,000 m² of commercial space Over 6,100 residential projects



Source: Société du Grand Paris, 2018

Exceptional logistics infrastructure



Signifiant capacity in logistics real estate in Paris Region

Warehouses >5,000 m²

Surface area: 19 million m² (ORIE 2018) Take up: 1.1 million m² (Immostat, 2018) Available now: 1.1 million m² (as of 1/1/19)

(ORIE, Immostat, BNP Paribas Real Estate)

Road, waterway and railway logistics

#1

road network in Europe

12,000 km of roads, including 497 km of national roads and 613 km of highways

French #1 Europe's #2 river port

60 urban ports
10 multimodal platforms
500 km of navigable
waterways
1,000 ha of port areas
6 container terminals

Railway freight relies on 111 freight stations and 640 facilities connected to them.

(Setra 2014, Haropa, 2018)

Very competitive logistics costs

| Prime rents in Q2 2018 per year Warehouses over 5,000 m² (in €) | |
|--|-----|
| London Heathrow (United Kingdom) | 172 |
| Helsinki (Finland) | 120 |
| Dublin (Ireland) | 100 |
| Munich (Germany) | 82 |
| Stockholm (Sweden) | 82 |
| Barcelona (Spain) | 78 |
| Frankfurt (Germany) | 76 |
| Madrid (Spain) | 74 |
| Hamburg (Germany) | 70 |
| Berlin (Germany) | 71 |
| Warsaw (Poland) | 64 |
| Amsterdam - Rotterdam (Netherlands) | 63 |
| Paris Region (France) | 56 |

Source: European Logistics Market, Property Report, 8/2018 (data Q2 2018) Panel of regions - BNP Paribas Real Estate

Freight

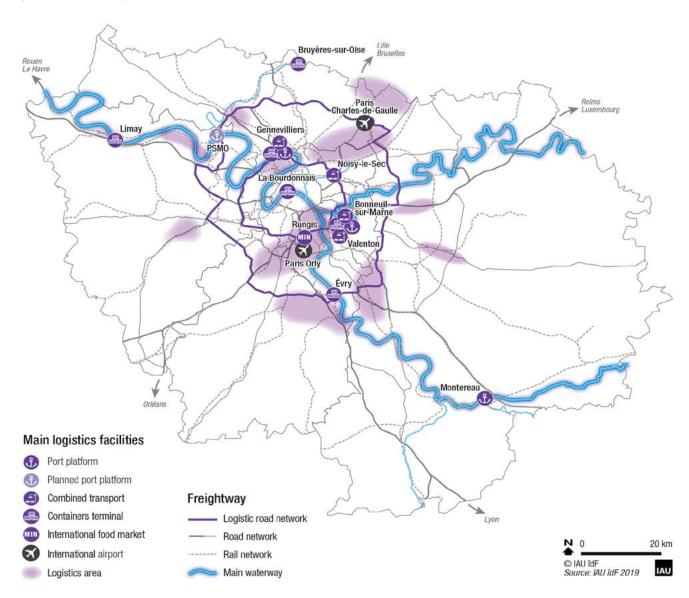
Air: 2.20 million tonnes of cargo (ACI Europe Statistics 2017)

About **90%** of the national cargo is handled at Paris-Charles de Gaulle airport Paris-Charles de Gaulle Airport **#1** in Europe for cargo Rail: 10 million tonnes of goods (estimates DRIEA)

Waterway: 22.1 million tonnes of goods (Haropa, 2018)

Road: 204 million tonnes of goods (SOes, TRM survey, 2015)

Logistics in Paris Region



| Flow of goods through main ports in Paris Region | | | | | |
|--|--------------------------------------|-----------------------|-------------------------------------|--|--|
| | Waterway (thousand tons of goods) | Containers (TEUs*) | Railway (thousand tons of goods) | | |
| Gennevilliers | 3,635 | 115,419 | 550 | | |
| Limay | 1,136 | 4,090 | 473 | | |
| Bonneuil-sur-Marne | 1,066 | 17,672 | 508 | | |
| Evry | 299 | 108 | - | | |
| Bruyères-sur-Oise | 198 | 2,577 | - | | |
| Précy-sur-Marne | 161 | 5,224 | - | | |
| Paris-La Bourdonnais | 84 | 16,797 | - | | |

^{*} Twenty-Foot Equivalent Units Source Haropa- Port de Paris, 2018, data 2017

An outstanding place for events



An oustanding destination for organizing trade shows

(CCI Paris île-de-France, data 2017)

The #1 offer of exhibition space in the world

700,000 m²

700,000 m² of covered exihibition and conference space

21 exhibition and conference venues

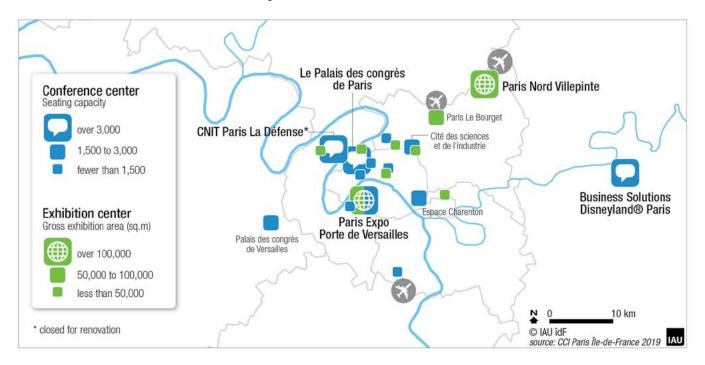
439 trade shows, including
230 professional trade shows
102,472 exhibiting companies,
including 29,400 foreign
companies (28.6%)
8.4 million visitors, including
602,500 foreigners (7.1%)
€4.1b in economic benefits

63,800 jobs generated by trade shows €20b turnover by exhibiting companies at trade shows, of which €8.5b realized with foreign customers 7 million contracts concluded at trade fairs

| | op 10 international trade shows held by numbers of visitors and exhibiting | | | |
|---|--|----------------------|----------------------|------|
| Trade show Name | Business sector | Visitors (1st visit) | Exhibiting companies | Year |
| Mondial de l'Automobile / Paris Motor Show | Transport, logistics, traffic and related equipment | 1,253,513 | 240 | 2014 |
| Salon International de l'Agriculture / Paris International Agricultural Show | Agriculture, horticulture, livestock farming, floristry, fishing and related equipment | 637,519 | 990 | 2018 |
| Foire internationale de Paris | Multi-sector tradeshows and trade fairs | 467,855 | 2,236 | 2018 |
| Salon international de l'Aéronautique et de l'Espace, / International Paris Air Show | Defence, civil and military security | 270,430 | 2,419 | 2017 |
| Salon Nautique International de Paris / Paris Boat Show | Tourism, sports and leisure activities | 166,297 | 650 | 2017 |
| Paris Games Week | Tourism, sports and leisure activities | 193,236 | 176 | 2017 |
| Maison&Objet | Home decor, interior design architecture and lifestyle culture | 164,244 | 5,412 | 2017 |
| SIMA, Mondial des Fournisseurs de l'Agriculture et de l'Elevage / Paris International Agribusiness Show | Agriculture, horticulture, livestock farming, floristry, fishing and related equipment | 123,378 | 849 | 2017 |
| Salon du livre de Paris / Paris Book Fair | Art, culture, music and shows | 111,809 | 883 | 2017 |
| SIAL Paris, Salon international de l'Alimentation / Inspire Food Business | Food, hotel and restaurant amenities | 88,138 | 6,913 | 2016 |

Source: UNIMEV, OJS

Conference and exhibition centers in Paris Region (2019)



The Paris Convention Center, the largest convention center in Europe, made-to-measure spaces for large-scale international conferences 15 minutes from the Eiffel Tower, in the heart

It can accommodate up to **35,000** people in gigantic, fully modular spaces.

of the Paris Expo Porte de Versailles Park.

Paris, the world's # 2 leading destination by number of meetings organized in 2017

| | | 3.7 | |
|------|-----------|------------|----------------|
| Rank | City | # Meetings | # Participants |
| 1 | Barcelona | 195 | 148,624 |
| 2 | Vienna | 190 | 113,891 |
| 2 | Paris | 190 | 111,725 |
| 4 | Berlin | 185 | 97,549 |
| 5 | London | 177 | 78,811 |
| 6 | Singapore | 160 | 83,762 |
| 7 | Madrid | 153 | 110,438 |
| 8 | Prague | 151 | 66,790 |
| 9 | Lisbon | 149 | 76,549 |
| 10 | Seoul | 142 | 53,475 |

Source: ICCA City ranking measured by number of meetings organized in 2017 (12/6/18)

Over 1,000 conventions per year in Paris Region

(OTCP, 2017)

1,110 conventions in 351 venues

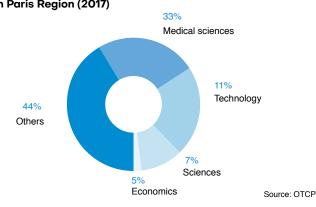
773,100 participants

34% were foreign visitors (262,800)

€1.3b in economic benefits

21,500 jobs created by conventions

Breakdown of conventions by business sector in Paris Region (2017)



An unforgettable life experience

There's a reason why Paris Region is the #1 destination on the planet: with 50 million visitors each year, the area is synonymous with "art de vivre", culture, gastronomy and history. The Region is also committed to improving the environment, preserving biodiversity and reducing carbon emissions.



The world's favorite tourist destinations

50 million tourists, including 21.5 million foreigners (46%) 179.2 million night stays, half the total night stays in France, including 92.4 million for international tourists (51.5%)

€20.5b in economic benefits 100,000 businesses 511,000 jobs

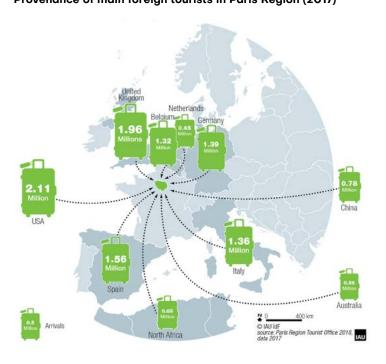
(CRT Paris Île-de-France, 2018, data 2017)

One of the largest hotel capacities in the world

156,400 rooms
68 million hotel night stays, half
the total night stays in France,
including 38.3 million for
international tourists (56.3%)
2,478 hotels
10 luxury hotels

(Insee, data as 01.01.18, CRT Paris Île-de-France, 2018, data 2017)

Provenance of main foreign tourists in Paris Region (2017)



Fop most visited tourist sites in Paris Region (millions of visitors - 2017)

Dienovland® Parie

| Disneyland® Paris | 14.8 |
|---|------|
| Notre-Dame de Paris* | 12 |
| Sacré Cœur de Montmartre* | 10 |
| Louvre Museum | 8.1 |
| Palace of Versailles | 7.7 |
| Eiffel Tower | 6.2 |
| Centre Pompidou | 3.3 |
| Musée d'Orsay | 3.1 |
| Cité des Sciences et de l'Industrie | 2.4 |
| Notre-Dame de la Médaille Miraculeuse Chapel* | 2.0 |
| National Natural History Museum | 1.7 |
| Arc de Triomphe | 1.5 |
| Louis Vuitton Foundation | 1.4 |
| Grand Palais | 1.4 |
| Quai Branly Museum | 1.1 |
| Philharmonic of Paris | 1.1 |
| Army Museum | 1.1 |
| Medieval city of Provins | 1.0 |
| Petit Palais | 1.1 |
| Sainte-Chapelle | 1.0 |
| Musée de l'Orangerie | 0.9 |
| | |

* free admission, estimate Source: CRT Paris Ile-de-France, 2018, data 2017

A diverse cultural heritage

4,000

historic monuments

- 140 museums, including
 4 of the world's most visited
 museums: the Louvre, Centre
 Pompidou, Musée d'Orsay,
 Cité des Sciences et de
 l'Industrie
- 307 cinemas, 1,073 screens
- 361 theaters
- 5 opera houses
- 5.0 million visitors at the 10 largest exhibitions in Paris in 2017 1/3 of the regional on the territory is remarkable for its built or landscape heritage

47 foreign cultural institutes

and centers (FICEP)

(Insee, CRT Paris Île-de-France, 2018, data 2017)

271 villages of characters

Top cultural events in Paris Region (By number of visitors - 2017)

| European Heritage Days* | 500,000 |
|---|---------|
| Techno Parade* | 300,000 |
| Solidays | 169,000 |
| Medieval Shows in Provins | 190,624 |
| Rock en Seine | 110,000 |
| International Contemporary Art Fair (FIAC) | 73,910 |
| Art Paris Air Fair | 54,377 |

*free admission, estimate

Source: Repères de l'activité touristique 2018, CRT Paris-Ile-de-France

A green region

50%

agricultural land

24% forests

23% cityscape

1% water

4 regional nature parks representing

18% of the land area (218,520 ha)

35 "Natura 2000" sites More than 700 sites of ecological interest

15,171 ha in organic farming

Short food circuits are in place for 800 farms (16%) 95,820 ha of forest open to the public

67 sustainable neighborhoods in Paris Region

113,000 homes programmed within these accredited neighborhoods.

250,000 inhabitants of the Paris Region should eventually live in one of these exemplary neighborhoods.

A very high level of urban services (water, waste, energy...)

(IAU/MOS 2017, Insee, IAU ÎdF)

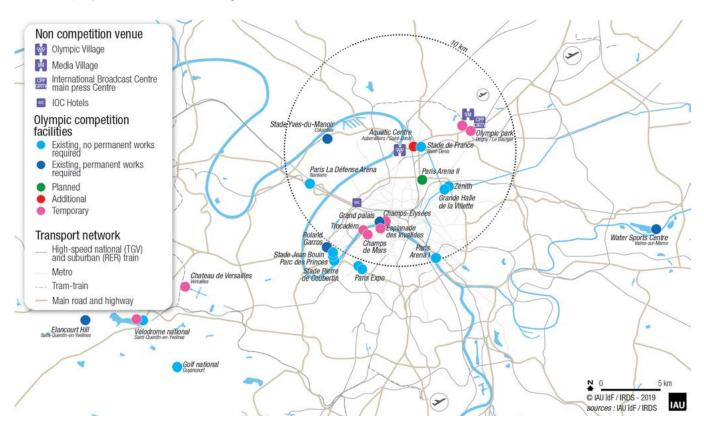
4 Unesco sites (2018)

Palace of Versailles Paris, the Banks of the River Seine Fontainebleau Château and Park Medieval City of Provins





2024 Olympic sites in Paris Region



Great density of sports related facilities (2018)

19,200 sports clubs,

8,607 sports facilities

2.5 million sports club members

12 leisure resorts (3,000 ha)

5,393 tennis courts,

419 swimming pools

620 equestrian centers,

106 golf courses

(Recensement des licences, MEOS, INJEP, saison 2016-2017, RES, Sports Ministry, 2016)

Paris 2024 Olympic and Paralympic Games

Olympic Games: July 26th - August 11th, 2024 Paralympic Games: August 28th -September 8th, 2024

Some popular sporting events (2017/18)

Tour de France (cycling race): 545,000 spectators
Paris Open, Roland-Garros (Tennis): 472,000 spectators
Ryder Cup (golf): 300,000 spectators

Paris Marathon: 57,000 participants, 250,000 spectators NatWest 6 Nations Championship (rugby): 150,000 spectators

(Repères de l'activité touristique 2018, CRT Paris-Ile-de-France, Estimates IRDS, FF Golf, Schneider Electric Marathon, L'Equipe)

Events 2019

European Men's Volleyball Championship, April 2019 Women's World Cup, June-July 2019 BMX World Cup, June 2019 European and World Skateboard Bowl Championships, June-July 2019 Athletics - Paris-St-Denis Meeting Areva, August 2019 Tennis - Masters 1000 - Paris-Bercy, Oct-Nov 2019

Venues

facilities

1 sports venue to be built specifically for the Games: the Aquatics Center in Saint-Denis 80% of venues located within a 10 km radius of the Village 22 sports within a 10 km radius of the Village 90,000 hotel rooms within 10 km of the city center

95% existing or temporary

Sustainable

55% smaller carbon footprints than London 2012

Travel

85% of athletes accommodated within 30 minutes of their competition venue 30% of athletes accommodated within 5 minutes of their competition venue (Stade de France and Aquatics Center) 100% of training venues (excluding competition venues) within 20 minutes of the Village 100% of venues accessible by environmentally friendly public transport 400 meters maximum distance to a metro station from any location in Paris

(Paris2024 media)

The world capital of shopping (2018)

220 shopping centers, including the recently renovated Forum des Halles, Vill'Up, the Carrousel du Louvre, Beaugrenelle, Bercy Village, La Vallée Village.

14 major department stores: Galeries Lafayette, Printemps, Le Bon Marché, BHV, etc.

(Sources: Sites commerciaux n°281, September 2018, Panorama/ tradedimensions, Le guide 2019 de la distribution and IAU îdF) The commercial center Les Quatre Temps-Le CNIT (La Defense), #1 French and European shopping destination 57 million visitors in 2017

| 2 Paris region shopping centers are among europ's top 5 |
|--|
| centers (annual footfall, in million visitors 2017, *2016) |

| Les Quatre Temps/Le CNIT* (La Défense, Paris Region, France) | 57.0 |
|--|------|
| Westfield Stratford City (London, United Kingdom) | 49.5 |
| Forum des Halles (Paris Region, France) | 42.3 |
| Bullring (Birmingham, United Kingdom) | 36.9 |
| La Part-Dieu (Lyon, France) | 35.6 |

(Source: Sites commerciaux nº 281, septembre 2018, *2016)

A gastronomic destination (2018)

Rungis International Market, the world's biggest fresh produce market 9 billion euros turnover 18 million consumers 1,200 companies 6,710,450 visitors 1,726,000 tonnes of food

products (Rungis) 5,600 m²

the largest organic market in Europe



Specialities produced in Paris Region

1,000 products and 70 kinds of fruits and vegetables

Many culinary products are the richness of the region:
Bries de Meaux and Melun, coulommiers, Vexin beer, Gâtinais honey and saffron, rose petal confit from Provins, peppermint from Milly-la-Forêt, poultry from Houdan or Grand Marnier.

Cervia

Several varieties of fruits and vegetables take their name from their place of production: Argenteuil asparagus, Arpajon beans, Belle de Fontenay potatoes, mushrooms and hams, Montmorency cherries, Pontoise cabbage, Marcoussis strawberries.

Paris Region is the leading French region for the production of parsley, watercress and radishes. It ranks 2nd for fava beans, 3rd for peas and 4th for beets, lettuce or pumpkins.

22,763

restaurants


131 Michelin-starred restaurants, including 16 2-stars and 9 3-stars

Guide Michelin

Printemps department store - Terrace © Romain Ricard




















Please do not hesitate to send us your comments and suggestions to improve this new edition: prkf@parisregionentreprises.org

We thank all the organizations and individuals from whom we have been able to retrieve the data used in producing this document: ACI Europe, APUR, Arafer, ARWU, ASTech, AT.Kearney, BNP Paribas Real Estate, Cap Digital, CBRE, Cervia, Colliers International, Paris Ile-de-France CCI, Cosmetic Valley, CRT Paris Ile-de-France, Cushman & Wakefield, Diane, DRIEA, Educsol, Elastopole, Elsevier/Scopus, Eurostat, Expatistan, Ficep, Finance Innovation, Financial Times, FNAK, Fortune Magazine, French Customs, Guide Michelin, Haropa - Ports de Paris, IAU Île-de-France, ICCA, Ile-de-France Mobilités, Immostat, INJEP, INPI, INSEE, IRDS, KPMG, Medicen, Mercer, Mov'eo, Ministry of Education, Higher Education and Research, OJS, OLAP, OMPI, ORIE, OST, OTCP (Paris Convention and Visitors Bureau), Panorama/tradedimensions, Paris2024 media, Paris Aéroport, Paris Region Entreprises, QS Quacquarelli Symonds, RATP, Rungis, Sites commerciaux, Société du Grand Paris, SNCF, Systematic, Times Higher Education, Unesco, UNIMEV, Velib Metropole.

Editorial Board:

IAU île-de-France: Vincent Gollain, Christine Tarquis
Paris Ile-de-France Regional Chamber of Commerce and Industry:
Yves Burfin, Isabelle Savelli
Paris Region Entreprises: Florence Humbert
Maps: Pascale Guéry, IAU île-de-France
Graphic design: Kevin Ramanakasina, Florence Humbert
English: Alexander Kutler
Printed in March 2019 by Jouve, 53100 Mayenne, France

© Paris Ile-de-France CCI - IAU île-de-France - Paris Region Entreprises ISSN: 1958-1270

INVESTPARISREGION COM

Paris New York San Francisco contact@parisregionentreprises.org

Los Angeles Shanghai Beijing



WHY PARIS REGION?

A dynamic and forward-looking region. The Paris Region is a truly global region with a population of 12 million. More than 60% of residents are under the age of 40. This young and steadily growing population is not only attracted by the region's economic opportunities but also by the quality of life offered. Indeed, economic and demographic indicators point to a bright future for the region's development.

WHAT WE DO

We help companies discover the market and provide a 360° crash course on doing business in France. Our personalized services include setting up your company, opening a bank account, finding your ideal office space, recruiting top talent, relocating your international staff, navigating the administration, and identifying financial partners.

WHO WE ARE

As the premier business and innovation catalyst supporting international companies with their development in the Paris area, we're here to guide you and provide peace of mind as you set up operations in this dynamic ecosystem.



@parisregion



@ParisRegionNow



ParisRegionChannel



invest-paris-region





We help build sustainable cities

Digital transition, climate change, urban resilience, smart mobility, innovative ecosystems, sustainable development, collaborative economy, real estate... In a fast-changing world, IAU's 200 experts explore all dimensions of regional and metropolitan living to help local decision-makers improve the quality of life and plan for the future. Financed by Paris Region's authorities, IAU is Europe's largest urban agency and is active worldwide.

Our resources

Open data resources, interactive maps or collaborative Wikimaps: all IAU publications are available online.









www.iau-idf.fr/en

IAU ÎLE-DE-FRANCE

NON-PROFIT ASSOCIATION

15, RUE FALGUIÈRE - 75740 PARIS CEDEX 15 FRANCE PHONE : +33 (0)1 77 49 77 49





Expanding your network, boosting growth

with Paris Ile-de-France Regional Chamber of Commerce and Industry

Are you a foreign company?

Are you looking for potential business partners

on the French market?











